

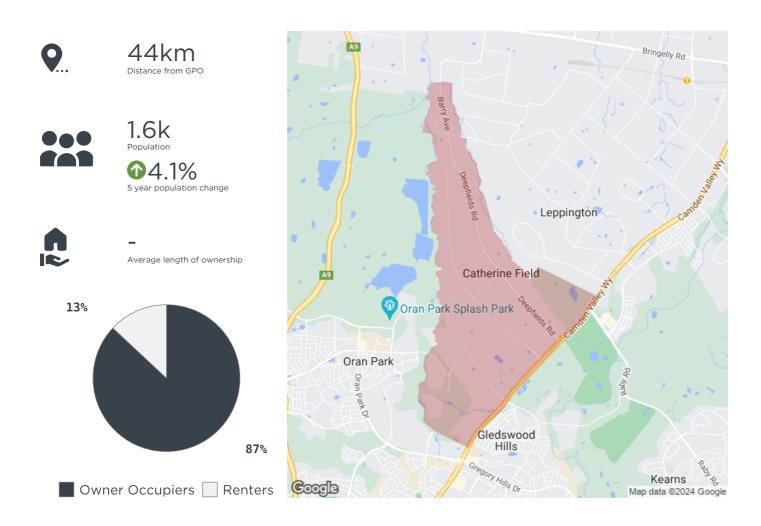
Catherine Field NSW 2557

Email: steve.diggins@professionalsnarellan.com.au

Phone: 02 4623 0380







The size of Catherine Field is approximately 10.3 square kilometres. It has 3 parks covering nearly 0.4% of total area. The population of Catherine Field in 2011 was 1,585 people. By 2016 the population was 1,650 showing a population growth of 4.1% in the area during that time. The predominant age group in Catherine Field is 10-19 years. Households in Catherine Field are primarily couples with children and are likely to be repaying over \$4000 per month on mortgage repayments. In general, people in Catherine Field work in a trades occupation. In 2011, 80.8% of the homes in Catherine Field were owner-occupied compared with 80.6% in 2016. Currently the median sales price of houses in the area is \$1,025,000.

Total dwellings	Total new listings*	Median Value	Total number currently listed
1,272	93	\$1,115,645	44
37	1	\$795,902	O

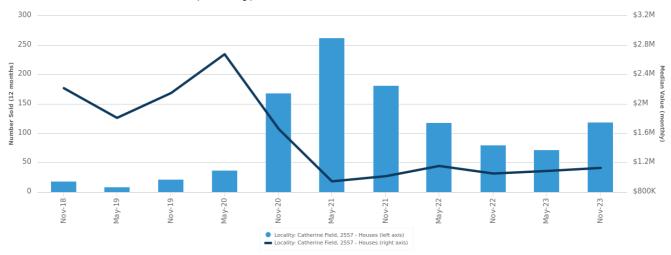
^{*}Total number of unique properties listed for sale over the past 12 months.





Houses: For Sale

Number Sold vs. Median Value (monthly)



Change in Median Value

75.0% 50.0% 25.0% 0.0% -25.0% -75.0% -75.0% -75.0% -75.0% -75.0% -75.0% -75.0% -75.0% -75.0% -75.0% -75.0% -75.0% -75.0% -75.0% -75.0% -75.0% -75.0% -75.0% -75.0% -75.0% -75.0% -75.0% -75.0% -75.0% -75.0% -75.0% -75.0% -75.0% -75.0% -75.0% -75.0% -75.0% -75.0% -75.0% -75.0% -75.0% -75.0% -75.0% -75.0% -75.0% -75.0% -75.0% -75.0% -75.0% -75.0% -75.0% -75.0% -75.0% -75.0% -75.0% -75.0% -75.0% -75.0% -75.0% -75.0% -75.0% -75.0% -75.0% -75.0% -75.0% -75.0% -75.0% -75.0% -75.0% -75.0% -75.0% -75.0% -75.0% -75.0% -75.0% -75.0% -75.0% -75.0% -75.0% -75.0% -75.0% -75.0% -75.0% -75.0% -75.0% -75.0% -75.0% -75.0% -75.0% -75.0% -75.0% -75.0% -75.0% -75.0% -75.0% -75.0% -75.0% -75.0% -75.0% -75.0% -75.0% -75.0% -75.0% -75.0% -75.0% -75.0% -75.0% -75.0% -75.0% -75.0% -75.0% -75.0% -75.0% -75.0% -75.0% -75.0% -75.0% -75.0% -75.0% -75.0% -75.0% -75.0% -75.0% -75.0% -75.0% -75.0% -75.0% -75.0% -75.0% -75.0% -75.0% -75.0% -75.0% -75.0% -75.0% -75.0% -75.0% -75.0% -75.0% -75.0% -75.0% -75.0% -75.0% -75.0% -75.0% -75.0% -75.0% -75.0% -75.0% -75.0% -75.0% -75.0% -75.0% -75.0% -75.0% -75.0% -75.0% -75.0% -75.0% -75.0% -75.0% -75.0% -75.0% -75.0% -75.0% -75.0% -75.0% -75.0% -75.0% -75.0% -75.0% -75.0% -75.0% -75.0% -75.0% -75.0% -75.0% -75.0% -75.0% -75.0% -75.0% -75.0% -75.0% -75.0% -75.0% -75.0% -75.0% -75.0% -75.0% -75.0% -75.0% -75.0% -75.0% -75.0% -75.0% -75.0% -75.0% -75.0% -75.0% -75.0% -75.0% -75.0% -75.0% -75.0% -75.0% -75.0% -75.0% -75.0% -75.0% -75.0% -75.0% -75.0% -75.0% -75.0% -75.0% -75.0% -75.0% -75.0% -75.0% -75.0% -75.0% -75.0% -75.0% -75.0% -75.0% -75.0% -75.0% -75.0% -75.0% -75.0% -75.0% -75.0% -75.0% -75.0% -75.0% -75.0% -75.0% -75.0% -75.0% -75.0% -75.0% -75.0% -75.0% -75.0% -75.0% -75.0% -75.0% -75.0% -75.0% -75.0% -75.0% -75.0% -75.0% -75.0% -75.0% -75.0% -75

Median Days on Market vs. Median Vendor Discount





\$\$\$

\$1,170,000

The 75th percentile sale price of sales over the past 12 months within the suburb.

\$\$ Median Price*

\$1,025,000

The middle sale price of all transactions recorded over the past 12 months within the suburb. Note that sale prices lower than \$10,000 and higher than \$80,000,000 are excluded from the analysis.

\$
Lower Quartile Price

\$943,750

The 25th percentile sale price of sales over the past 12 months within the

^{*}Statistics are calculated over a rolling 12 month period





Houses: Market Activity Snapshot

On The Market

Recently Sold







There are no 2 bedroom Houses on the market in this suburb There are no recently sold 2 bedroom Houses in this suburb







There are no 3 bedroom Houses on the market in this suburb











34 Watervale Avenue Catherine Field NSW 2557

Sold on 18 Oct 2023 \$852,000









There are no 4 bedroom Houses on the market in this suburb



73 Wilhelm Parade Catherine Field NSW 2557

Sold on 19 Feb 2024 \$925,000*



71 Ashbrook Drive Catherine Field NSW 2557





Sold on 23 Jan 2024 \$1,065,000





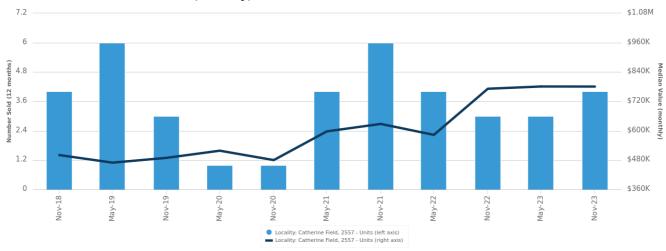
= number of houses currently On the Market or Sold within the last 6 months

*Agent advised

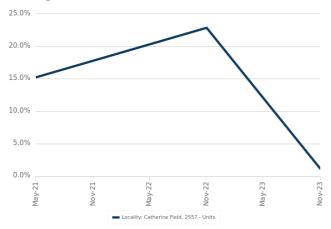


Units: For Sale

Number Sold vs. Median Value (monthly)



Change in Median Value







Units: Market Activity Snapshot

On The Market

Recently Sold







There are no 1 bedroom Units on the market in this suburb

There are no recently sold 1 bedroom Units in this suburb







There are no 2 bedroom Units on the market in this suburb

There are no recently sold 2 bedroom Units in this suburb







There are no 3 bedroom Units on the market in this suburb

There are no recently sold 3 bedroom Units in this suburb



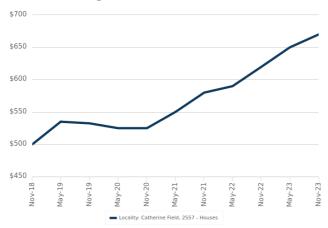
= number of units currently On the Market or Sold within the last 6 months





Houses: For Rent





Indicative Gross Rental Yield (12 months)





Houses: Rental Activity Snapshot

For Rent





There are no 2 bedroom Houses for rent in this suburb







95 Catherine Fields Road Catherine Field NSW 2557













2e Rosemount Drive Catherine Field NSW 2557

Listed on 01 Mar 2024 \$750/W







4 Hungerford Street Catherine Field NSW 2557

Listed on 29 Feb 2024 \$790/W



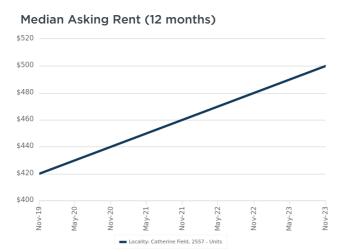


= number of houses observed as On the Market for Rent within the last month





Units: For Rent



Indicative Gross Rental Yield (12 months)





Units: Rental Activity Snapshot



There are no 1 bedroom Units for rent in this suburb







There are no 2 bedroom Units for rent in this suburb





There are no 3 bedroom Units for rent in this suburb



= number of units observed as On the Market for Rent within the last month



DISCLAIMER

Copyright

This publication reproduces materials and content owned or licenced by CoreLogic and may include data, statistics, estimates, indices, photographs, maps, tools, calculators (including their outputs), commentary, reports and other information (CoreLogic Data).

CoreLogic Standard Disclaimer

The CoreLogic Data provided in this publication is of a general nature and should not be construed as specific advice or relied upon in lieu of appropriate professional advice.

While CoreLogic uses commercially reasonable efforts to ensure the CoreLogic Data is current, CoreLogic does not warrant the accuracy, currency or completeness of the CoreLogic Data and to the full extent permitted by law excludes liability for any loss or damage howsoever arising (including through negligence) in connection with the CoreLogic Data.

This publication contains data and statistics provided by the Australian Bureau of Statistics, available at http://www.abs.gov.au/ and reproduced under Creative Commons Attribution 2.5 http://creativecommons.org/licenses/by/2.5/au/legalcode.

Mapping Data

A map showing an area or boundaries of a property is indicative only and may not be complete or accurate.

State and Territory Data

Contains property sales information provided under licence from the Land and Property Information ("LPI"). RP Data Pty Ltd trading as CoreLogic is authorised as a Property Sales Information provider by the LPI.

If you have any questions or concerns about the information in this report, please contact our customer care team.

Within Australia: 1300 734 318 Outside Australia: (+61) 7 3114 9999 Email us:customercare@corelogic.com.au